

Das ist eine digitale Ausgabe von / This is a digital edition of

Tomasso, Sonja – Moser, Johannes

A closer look at Malaita's lithics: preliminary results of a functional study of the lithic tools from Apunirereha and Ria, Solomon Islands

aus / from

Journal of Global Archaeology 2020: pp. 276–287

DOI: https://doi.org/10.34780/joga.v2020i0.1006

Herausgebende Institution / Publisher: Deutsches Archäologisches Institut

Copyright (Digital Edition) © 2022 Deutsches Archäologisches Institut

Deutsches Archäologisches Institut, Zentrale, Podbielskiallee 69-71, 14195 Berlin, Tel: +49 30 187711-0

Email: info@dainst.de | Web: https://www.dainst.org

Nutzungsbedingungen: Mit dem Herunterladen erkennen Sie die Nutzungsbedingungen (https://publications.dainst.org/terms-of-use) von iDAI.publications an. Sofern in dem Dokument nichts anderes ausdrücklich vermerkt ist, gelten folgende Nutzungsbedingungen: Die Nutzung der Inhalte ist ausschließlich privaten Nutzerinnen / Nutzern für den eigenen wissenschaftlichen und sonstigen privaten Gebrauch gestattet. Sämtliche Texte, Bilder und sonstige Inhalte in diesem Dokument unterliegen dem Schutz des Urheberrechts gemäß dem Urheberrechtsgesetz der Bundesrepublik Deutschland. Die Inhalte können von Ihnen nur dann genutzt und vervielfältigt werden, wenn Ihnen dies im Einzelfall durch den Rechteinhaber oder die Schrankenregelungen des Urheberrechts gestattet ist. Jede Art der Nutzung zu gewerblichen Zwecken ist untersagt. Zu den Möglichkeiten einer Lizensierung von Nutzungsrechten wenden Sie sich bitte direkt an die verantwortlichen Herausgeberinnen/Herausgeber der entsprechenden Publikationsorgane oder an die Online-Redaktion des Deutschen Archäologischen Instituts (info@dainst.de). Etwaige davon abweichende Lizenzbedingungen sind im Abbildungsnachweis vermerkt.

Terms of use: By downloading you accept the terms of use (https://publications.dainst.org/terms-of-use) of iDAI.publications. Unless otherwise stated in the document, the following terms of use are applicable: All materials including texts, articles, images and other content contained in this document are subject to the German copyright. The contents are for personal use only and may only be reproduced or made accessible to third parties if you have gained permission from the copyright owner. Any form of commercial use is expressly prohibited. When seeking the granting of licenses of use or permission to reproduce any kind of material please contact the responsible editors of the publications or contact the Deutsches Archäologisches Institut (info@dainst.de). Any deviating terms of use are indicated in the credits.



A closer look at Malaita's lithics

Preliminary results of a functional study of the lithic tools from Apunirereha and Ria, Solomon Islands

- With the aim of providing new data about the early settlement history of the Solomon Islands, the cooperative archaeological investigation "Prehistory of the Solomon Islands" has been undertaken on the island of Malaita since 2012 by the Commission for Archaeology of Non-European Cultures (KAAK) of the German Archaeological Institute (DAI) and the National Museum & Ministry of Culture and Tourism of the Solomon Islands. The investigation has been conducted at two locations: a knapping workshop site at Apunirereha and the burial-living site Ria-rock shelter, both in the province of East Are Are, Malaita.
- To address issues related to chronology, mobility, settlement and material culture, a variety of approaches have been used to gain the most reliable data. Among the methods used to study the lithic assemblages, the combination of technological, morphological and functional analyses have been used for a better understanding of the past human technologies. Functional studies attempt to provide new data about the nature of the tools and the way they were produced and used. The examination of wear traces and residues on the lithic materials are often the only method to gain insights about the activities related to the organic materials rarely preserved within the archaeological assemblages. Wear traces, which are sometimes combined with residual deposits, are diagnostic of the worked materials and the motions that have been exerted. Wear traces can be formed during the whole life cycle of a stone tool, during the knapping procedures, from the contact of the hammer and the blank, during use or hafting, and after it has been discarded. The examined traces or residues are produced by frictions between the used edge of the tool and the worked material (Keeley 1980). Similar to the worked material, the friction of a lithic tool within a handle creates diagnostic macro- and microscopic traces related to hafting technologies (Semenov 1964; Odell 1994; Rots 2002). The study of hafting technologies occupies an important position within functional studies. If a tool has been hafted or not is indeed crucial, as it determines how a tool has been manipulated during its use and in a broader frame it allows a better understanding of the technological choices and the technical system as a whole (Lemonnier 1993).

Made in Apunirereha

During a survey in 2012, the open-air site of Apunirereha, located in south-eastern Malaita, attracted the attention of the German and Solomon researchers (Moser – Kiko 2014). The surface artefact distribution consisted of an extensive accumulation of lithic artefacts, which led to further archaeological investigation between 2012 and 2016 (Fig. 1. 2).



Fig. 1: The open air site of Apunirereha in the tropical rainforest, southeastern Malaita

Fig. 2: Apunirereha. Excavation trench





Fig. 3: Apunirereha. Southwestern profile. Toplayer showing the accumulation of lithic materials

- The excavations revealed an important chronological sequence, where the different layers of the stratigraphy indicated a variety of activities and different intensities of occupations. Based on radiocarbon dates, these occupations occurred between 8500 and 340 BP. The lower layers of the stratigraphy revealed the presence of severe altered and heavily weathered, decalcified lithic artefacts, mainly composed of knapping waste with flakes and chips, while the assemblages of the upper layers, dated between 650 and 340 BP, consisted of a variety of well-preserved retouched and unretouched lithic artefacts (Fig. 3). Aside the lithic artefacts also fireplaces interpreted as cooking structures have been discovered (Moser 2014; Moser 2018).
- The functional study of the lithic material from Apunirereha was performed at the National Museum in Honiara (Fig. 4. 5). The artefacts (n=501) were first screened with the naked eye and then examined with a Zeiss stereomicroscope Stemi 2000C, to evaluate the preservation state of the material, to get an overview of morphological characteristics, and to assess the potential of a detailed functional analysis.





Fig. 4: Training in stone tool analysis at the National Museum (Honiara). Grinta Ale'eke looking through the binocular

Fig. 5: Chief Andrew Raroirae looking through the binocular during the field work at Makaura

Unfortunately, the lithic artefacts from the lower layers showed severe postdepositional edge damage and post-depositional surface alterations, which made a microscopic analysis of the tools impossible (Fig. 6; Grace 1990; Levi Sala 1986).







Sonja Tomasso – Johannes Moser A closer look at Malaita's lithics JoGA 20

the lower layers of Apunirereha

Fig. 6: Altered flakes with intense edge damage and patina, from

The upper layers, however, included a large amount of well-preserved artefacts showing evidence of all stages of the production processes, including nodules, cores, knapping waste, flakes, and a variety of finalised retouched tools. All artefacts were produced out of the primary raw material deposits, the locally available flint nodules that occurred in the limestone formations and as secondary sources in the riverbeds in the surroundings of the site (Fig. 7).



Fig. 7: Flint nodule discovered in the vicinity of the knapping site at Apunirereha

8 The macro and microscopic examinations of flaked adzes (the most frequent tool type) indicated that they were produced but not used at the site. Indeed, no traces related to use or to hafting could be observed (Fig. 8. 9).



Fig. 8: Adze from Apunirereha with very sharp and fresh edges. No macro and microscopic indication of use related traces. Pecking of the prominent dorsal ridge. Detail of the percussion mark (25.0x)

JoGA 2020 Sonja Tomasso – Johannes Moser A closer look at Malaita's lithics







Fig. 9: Unused adze from Apunirereha. Microscopic detail of the unused edge (100x)

The functional results confirm that this place was used between 650 and 340 BP as a knapping workshop site. It is known that the archaeological distribution of chert adzes is limited for the Solomon Islands (see for e.g. Ross 1970; Hendren 1976; Ward 1976; Green 1978; Walter – Sheppard 2006; Walter – Green 2011), but given its favourable geological conditions and thanks to the results of the functional analysis, the site of Apunirereha is supposed to have been an important centre regarding mobility, trade and exchange of flaked adzes.

Ria rock shelter

Since 2013, excavations have been undertaken at the rock shelter "Ria" in southeastern Malaita, not far from the site of Apunirereha (Fig. 10. 11. 12. 13; Moser et al. 2017; Moser 2018). Archaeological materials here indicate that the rock shelter was repeatedly used as a habitation and burial space. So far, a total of 7 burials have been discovered in different chronological layers, dated between 720 and 480 BP. The lowermost layers of Ria are dating between 1670 and 1180. In addition to human remains,

Fig. 10: Ria rock shelter. General view from southeast

Fig. 11: Ria rock shelter. Easterly view





281

Sonja Tomasso – Johannes Moser A closer look at Malaita's lithics JoGA 2020






Fig. 12: Ria rock shelter. Excavation trench from northwest

Fig. 13: Ria rock shelter. Archaeologists from the Solomon Islands National Museum during excavation in progress

archaeological structures and findings have been brought to light, such as fireplaces, stone paving, lithic tools or shell ornaments. The shell artefacts include fragments of a polished pectoral ornament, fragments of a shell ring and several shell beads, which are known to be used as currency for special occasions or to demonstrate social status (Cooper 1971; Ross 1981; Guo 2006).

- The lithic assemblage is mainly composed of knapping waste, cores, and unretouched flakes, but also a few retouched flakes and formal tools. Except for some adzes, such as a polished adze with unknown provenience, the lithic materials indicate on-site manufacturing, use and discard. Indeed, similar to the knapping site, the surroundings of the rock shelter were an advantage for the production of stone tools. However, the composition of the lithic assemblage is different than the one from Apunirereha, in that it represents the production of flakes and a tool maintenance industry. Also, the relatively small size of the artefacts, compared to the lithic assemblage from Apunirereha, might be explained by the fact that pebbles deposited in secondary position in the riverbed in front of the rock shelter were used for the manufacture of the artefacts. In addition, the primary raw materials, the chert embedded in the limestone formations of the rock shelter itself could potentially have been used.
- In order to gain more insights about the activities performed at the site, a functional analysis was performed on a selection of stone artefacts. As with the analysis of Apunirereha, the artefacts from Ria rock shelter (n=736) were first screened by eye and then examined with a Zeiss stereomicroscope Stemi 2000C. Afterwards, a selection of used artefacts was exported for a detailed examination at the TraceoLab, University of Liège. The selected pieces consisted of retouched and unretouched lithic artefacts (n=16), and additional shell beads (n=3; Fig. 14).
- The preliminary results of the functional analysis indicate that the adzes were mainly used for soft or fresh wood working activities. On the active tool edge well

JoGA 2020 Sonja Tomasso – Johannes Moser A closer look at Malaita's lithics



Fig. 14: a) +b) shell bead, macroscopic picture (20.0x); c) +d) macroscopic picture of the rounded and polished surface (50.0x); e) microscopic detail of the rounded edge (200x); f) microscopic detail of the glossy inner surface (200x)

altered surface: incipient cracks, fissures and flaking of the dorsal surface. Microscopic details of the polish and rounding related to use (on vegetal materials) (100x)+(200x)

developed use-related traces such as edge rounding or a bright domed polish were recorded. On a few adzes, the wear patterns were cut by posterior scarring or by post-depositional alterations. For instance, one examined adze was exposed to heat after its discard in or near the fireplace (Fig. 15). The impact of the heat caused incipient cracks, fissures, and the flaking of almost the complete dorsal surface.

As Sheppard (Sheppard 1993) stated, lithic studies in Melanesia have rarely addressed the non-formalized tools (opposed to adzes), probably because they have simply not been recognized. For this purpose, the examination of such small retouched and unretouched flakes is important in order to show the potential of a use-wear analysis and its contribution to the understanding of lithic assemblages. The retouched and unretouched flakes from the Ria rock shelter showed traces related to plant working activities (Fig. 16. 17). The combinations of bright smooth polishes, striations, and linear depressions within the polishes are characteristic of





Fig. 15: Adze from Ria rock shelter with heat

Sonja Tomasso – Johannes Moser A closer look at Malaita's lithics JoGA 2020

use on siliceous plants (Vaughan 1985; Juel Jensen 1995). Thanks to the orientation of the polish, the motion used to work the plant materials could be determined. When wear patterns were observed on both dorsal and ventral surfaces of the edge and the micropolish on the active edge were oriented parallel to the edge, the tools were interpreted as being used for cutting or sawing motions. On other tools, the wear patterns indicated a transverse or scraping motion on highly siliceous plants. In those cases, the wear traces were observed on one surface, mainly composed of a bright smooth polish, edge rounding, and striations perpendicular to the edge.









Fig. 16: Retouched flake from Ria rock shelter with a bright polish and rounding developed on the ventral surface of the used edge (100x)

Fig. 17: Unretouched flake from Ria rock shelter with use related traces showing a bright smooth polish oriented parallel to the edge (100x)

1 cm



284

JoGA 2020 Sonja Tomasso – Johannes Moser A closer look at Malaita's lithics

The record of intentional posterior removals (related to re-sharpening procedures on the active edges of the retouched flakes and adzes) is particularly important for a better comprehension of the tool's life cycle as they indicate at least more than one use. The combination of wear patterns attributed to tool use, hafting, and re-sharpening helps to reconstruct the stone tool's life cycles as completely as possible. For instance, the shape of the adzes might vary along their life cycle due to re-sharpening. Some of the analysed adzes with use and hafting-wear patterns decreased in size during their life cycle because they were used and re-sharpened up to the point of exhaustion (Fig. 18). However, to understand the morphological varieties among the adzes, further aspects need to be taken into consideration. The size of the adzes might also vary according to the size of the river pebbles from which they were manufactured. It has also to be noted that the morphology of the adzes could have been influenced by the designated use and/ or by different hafting procedures. For instance it can be hypothesised that the variety of adze morphologies is a result of different hafting systems and handle morphologies. Each adze should therefore be analysed in its archaeological context in order to understand the potential technical relevance of the morphological changes.



Fig. 18: Variety of adze morphologies discovered at the open air site of Apunirereha and the rock shelter of Ria

16 Cooperation

- Solomon Islands National Museum (Director Tony Heorake und Deputy Director Lawrence Kiko).
- Ministry of Culture and Tourism Solomon Islands (Director of Culture Dennis Marita).
- TraceoLab, University Liège (Sonja Tomasso, Veerle Rots).
- Department of Natural Sciences, German Archaeological Institute (Julia Gresky).
- Logistic assistance and support from the Honorary Consul of the Federal Republic of Germany in Honiara (Gerald Stenzel).

Acknowledgements

We would like to thank the directors and cooperation partners Lawrence Kiko and Tony Heorake from the Solomon Islands National Museum and the director of culture Dennis Marita and the field archaeologists from the archaeological division of the museum, Grinta Ale'eke and Stephen Manebosa. Many thanks go to the chiefs of Maniaha and Makaura, Andrew Raroirae and Robinson Kokope, their families and the local labourers and watchmen. We received logistic support from the Honorary Consul of the Federal Republic of Germany in Honiara, Gerald Stenzel.

Sonja Tomasso – Johannes Moser A closer look at Malaita's lithics JoGA 202

References

Cooper, M. 1971 Economic context of shell money production in Malaita. In: Oceania 41(4): 266–276.

Grace, R. 1990 The limitations and applications of use wear analysis. In: The Interpretive Possibilities of Microwear Analysis 14: 9–14.

Guo, P. Y. 2006 From currency to agency: shell money in contemporary Langalanga, Solomon Islands. In: Asia-Pacific Forum 31(3): 17–38.

Green, R. C. 1978 Notes on adze flakes, oven stones, pumice, muscovite-garnet-schist and metamorphosed sandstone specimens from the Main Reef/Santa Cruz Lapita sites, Southeast Solomons. In: Oceanic Prehistory Records 7: 29–35.

Hendren, G. H. 1976 Recent settlement pattern changes on Ulawa, southeast Solomon Islands. In: Green, R. C. / Cresswell, M. M. 1976 (eds.), Southeast Solomon Islands Cultural History: A Preliminary Survey, pp.149–159. Wellington.

Juel Jensen, H. 1995 Flint Tools and Plant Working. Hidden Traces of Stone Age Technology. Aarhus.

Keeley, L. H. 1980 Experimental determination of stone tool uses: A microwear analysis, Prehistoric Archeology and Ecology. Chicago.

Lemonnier, P. 1993 Technological choices: Transformation in material cultures since the Neolithic. London. New York

Levi Sala, I. 1986 Use wear and post-depositional surface modification: a word of caution. In: Journal of Archaeological Science 13(3): 229–244. Amsterdam.

Moser, J. 2014 Malaita, Salomonen Inseln. Besiedlungsgeschichte Melanesiens-Vorgeschichte der Salomonen Inseln. In: e-Forschungsberichte 1(1): 100–103. Berlin.

Moser, J. 2018 Apunirereha und Ria, Salomonen Inseln. Vorgeschichte der Salomonen Inseln. Die Arbeiten der Jahre 2015 bis 2017. In: e-Forschungsberichte 2(2): 106–110. Berlin.

Moser, J. – Kiko, L. 2014 Die archäologischen Ausgrabungen in 'Apunirereha' und 'Ria' auf der Insel Malaita, Salomonen. In: Zeitschrift für Archäologie Außereuropäischer Kulturen 6: 277–287. Wiesbaden.

Moser, J. – Gresky, J. – Kiko, L. – Spies, B. 2017 Die Ausgrabungen unter dem Ria-Felsdach, Salomonen 2014–2015, Salomonen. In: Zeitschrift für Archäologie Außereuropäischer Kulturen 7: 309–323. Wiesbaden.

Odell, G. H. 1994 Prehistoric hafting and mobility in the North-American midcontinent-examples from Illinois. In: Journal of Anthropological Archaeology 13: 51–73. Amsterdam.

Rots, V. 2002 Hafting Traces on Flint Tools: Possibilities and Limitations of Macro and Microscopic Approaches. Ph.D. Dissertation. Katholieke Universiteit Leuven.

Ross, H. M. 1970 Stone adzes from Malaita, Solomon Islands: An ethnographic contribution to Melanesian archaeology. In: The Journal of the Polynesian Society 79(4): 411–420. New Zealand.

Ross, K. 1981 Shell ornaments of Malaita. In: Expedition 23(2): 20.

286

Sheppard, P. J. 1993 Lapita lithics: trade/exchange and technology. A view from the Reefs/Santa Cruz. In: Archaeology in Oceania 28(3): 121–137. Hoboken. New Jersey.

Semenov, S. A. 1964 Prehistoric technology. London.

Vaughan, P. C. 1985 Use-wear analysis of flaked stone tools. Tuscon.

Ward, G. K. 1976 The Archaeology of Settlements Associated with the Chert Industry of Ulawa. In: Green, R. C. / Cresswell, M. M. (eds), Southeast Solomons Culture History: A Preliminary Survey, pp. 161–180. Wellington.

Walter, R. – Green, R. C. 2011 Su'ena: Five Hundred Years of Interaction in the Eastern Triangle, Solomon Islands. Dunedin.

Walter, R. – Sheppard, P. 2006 Archaeology in Melanesia: a case study from the Western Province of the Solomon Islands. In: Archaeology of Oceania: Australia and the Pacific Islands: 137–159.

JOGA 2020 Sonja Tomasso – Johannes Moser A closer look at Malaita's lithics

ZUSAMMENFASSUNG

A closer look at Malaita's lithics.

Preliminary results of a functional study of the lithic tools from Apunirereha and Ria, Solomon Islands

Sonja Tomasso, Johannes Moser

Diese Abhandlung liefert vorläufige Ergebnisse einer funktionalen Analyse, die an den lithischen Inventaren aus zwei Fundplätzen, dem Steinschlagatelier ,Apunirereha' und vom Wohn- und Bestattungsplatz ,Ria rock shelter' (Insel Malaita, Salomonen), durchgeführt wurden. Die funktionalen Studien widmen sich vornehmlich der Gebrauchsspuren- und Residuenanalyse an ausgewählten lithischen Werkzeugen. Alle Artefakte wurden in Abhängigkeit ihres individuellen Erhaltungszustandes sowohl makroskopisch als auch mikroskopisch untersucht. In Fällen ausgeprägter, postdepositional bedingter, Veränderungen beschränkten sich die Artefaktanalysen auf optische Beobachtungen mit geringeren Vergrößerungen. Die Ergebnisse bestätigen das Vorhandensein von benutzten und geschäfteten Werkzeugen und tragen somit zu einem besseren Verständnis des Funktionscharakters der verschiedenen Inventare aus den beiden Fundplätzen bei.

SCHLAGWORTE

Lithologische Technologien, Funktionelle Studien, Salomon-Inseln

SOURCES OF ILLUSTRATIONS

Title Page: Johannes Moser, DAI-KAAK

Fig. 1: Johannes Moser, DAI-KAAK

Fig. 2: Johannes Moser, DAI-KAAK

Fig. 3: Johannes Moser, DAI-KAAK

Fig. 4: Sonja Tomasso, DAI-KAAK

Fig. 5: Sonja Tomasso, DAI-KAAK

Fig. 6: Sonja Tomasso, DAI-KAAK

Fig. 7: Johannes Moser, DAI-KAAK

Fig. 8: Sonja Tomasso, DAI-KAAK

Fig. 9: Sonja Tomasso, DAI-KAAK

Fig. 10: Johannes Moser, DAI-KAAK

Fig. 11: Johannes Moser, DAI-KAAK

Fig. 12: Johannes Moser, DAI-KAAK

Fig. 13: Johannes Moser, DAI-KAAK

Fig. 14: Sonja Tomasso, DAI-KAAK

Fig. 15: Sonja Tomasso, DAI-KAAK

Fig. 16: Sonja Tomasso, DAI-KAAK

Fig. 17: Sonja Tomasso, DAI-KAAK

Fig. 18: Sonja Tomasso, DAI-KAAK

ADRESSES

Sonja Tomasso

TraceoLab/ Prehistory, University of Liège

Quai Roosevelt, 1B

4000 Liège

Belgium

stomasso@uliege.be

ORCID-iD: https://orcid.org/0000-0002-0482-

0327

Johannes Moser

Kommission für Archäologie Aussereuropäischer

Kulturen des Deutschen Archäologischen

Instituts

Dürenstr. 35-37

53173 Bonn

Germany

johannes.moser@dainst.de

METADATA

Titel/*Title*: A Closer Look at Malaita's Lithics. Preliminary Results of a Functional Study of the Lithic Tools from Apunirereha and Ria, Solomon Islands

Band/Issue: JoGA 2020

Bitte zitieren Sie diesen Beitrag folgenderweise/ Please cite the article as follows:

Sonja Tomasso – Johannes Moser, A Closer Look at Malaita's Lithics. Preliminary Results of a Functional Study of the Lithic Tools from Apunirereha and Ria, Solomon Islands, JoGA 2020, 276–287, § 1–17, https://doi.org/10.34780/joga.v2020i0.1006

Copyright:

Alle Rechte vorbehalten/All rights reserved.

Online veröffentlicht am/Online published on:

05.10.2020 DOI: 10.34780/joga.v2020i0.1006

URN: https://nbn-resolving.org/urn:nbn:de:0048-

joga.v2020i0.1006.7

Schlagworte/Keywords: Lithic technologies,

functional studies, Solomon Islands

Bibliographischer Datensatz/

Bibliographic reference:

https://zenon.dainst.org/Record/002000983